

# **Theatre Virtual Learning**

Acting 1 & 2
Stage Composition

Date: April 21, 2020



Lesson: April 21, 2020

#### **Objective/Learning Target:**

Students will analyze the composition of famous paintings and stage pictures.



### Stage Composition



# Let's Get Started / Warm Up Activities:

Watch the video of a dance routine from So You Think You Can Dance. How does the body movement, positions, and physical movement tell a story? What is the story in your opinion?



## Lesson/Activity:

Today, you will use what you learned about stage composition to study famous works of art. As you look at the work of art, think of the elements of stage composition and how they are used in the paintings/photographs to tell a story. As a reminder, here are the elements:

<u>Body Positions</u> <u>Vertical Level</u>

<u>Planes</u> <u>Horizontal Location</u>


<u>Focus</u> <u>Contras</u>



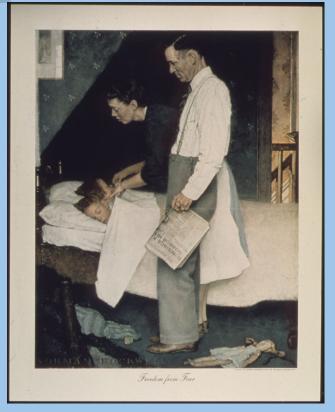




- 1. What story do you feel is being told through the work of art?
- How does the staged composition of the work help tell the story?








- 1. What story do you feel is being told through the work of art?
- How does the staged composition of the work help tell the story?





- 1. What story do you feel is being told through the work of art?
- How does the staged composition of the work help tell the story?







- What story do you feel is being told through the work of art?
- How does the staged composition of the work help tell the story?